


**GOOD-ARK Electronics** 

# Reverse Voltage50V~1000V Output Current 6A

#### **Features**

- •Thin Single In-Line package;
- •Ideal for printed circuit boards;
- •Glass Passivated chip junction;
- •High Surge current capability;
- •High case dielectric strength of 2500 VRMS;
- •Plastic package has Underwrites Laboratory Flammability Classification 94V-0;



### **Typical Applications**

•General purpose use in AC-to-DC bridge full wave rectification for Switching Power Supply, Home Appliances, Office Equipment, Industrial Automation applications.

#### **Mechanical Data**

- •Case: GBJ(5S)Molded plastic body;Base P/N with suffix"E" on packing code-halogen free
- •Terminals:Plated leads solderable per MIL-STD-750,Method 2026;
- •High temperature soldering guaranteed: Solder Dip 260°C,10seconds;
- •Polarity: As marked on body;
- •Mounting Torgue: 10cm-kg (8.8 inches-lbs) max;
- •Recommend Torgue:Mounting Torgue: 5.7cm-kg (5inches-lbs);

Maximum Ratings (TA = 25 °C unless otherwise noted)										
Parameter		Symbol	GBJ6AU	GBJ6BU	GBJ6DU	GBJ6GU	GBJ6JU	GBJ6KU	GBJ6MU	Unit
Maximum repetitive peak reverse voltage		V <sub>RRM</sub>	50	100	200	400	600	800	1000	V
Maximum RMS_voltage		V <sub>RMS</sub>	35	70	140	280	420	560	700	V
Maximum DC blocking voltage		V <sub>DC</sub>	50	100	200	400	600	800	1000	V
Maximum average forward rectified output current at	TC=100°C		6.0 <sup>(1)</sup>							А
	TA=25°C	I <sub>F(AV)</sub>	<b>2.8</b> <sup>(1)</sup>							А
Peak forward surge current 8.3 ms single halfsine-wave superimposed on rated load		I <sub>FSM</sub>	180						A	
Rating for fusing(t<8.3ms)		l <sup>2</sup> t	135						A <sup>2</sup> sec	
Operating junction and storage temperature range		T <sub>J</sub> , T <sub>STG</sub>	- 55 to + 150						°C	

#### www.goodark.com



Electrical Characteristics (TA = 25 °C unless otherwise noted)										
Parameter		Symbol	GBJ6AU	GBJ6BU	GBJ6DU	GBJ6GU	GBJ6JU	GBJ6KU	GBJ6MU	Unit
Maximum instantaneous forward voltage dropper leg at 3A		V <sub>F</sub>	1.00							Volts
Maximum DC reverse at rated DC blocking voltage per leg	TA=25°C		5.00							μA
	TA=125°C	I <sub>R</sub>	250.00							
Typical thermal resistance per leg		Reja (2)	<b>22</b> <sup>(2)</sup>							
		Rejc (3)	3.4 <sup>(1)</sup>							°C/W

1). Unit case mounted on AI plate heatsink;

2). Units mounted on PCB without heatsink;

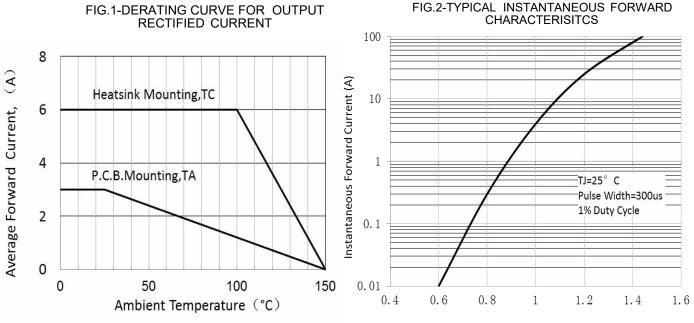
3). Recommended mounting position is to bolt down on heatsink with silicone thermal compound for maximum heat transfer with M3 screw.



**GOOD-ARK Electronics** 

### **Ratings and Characteristics Curves**

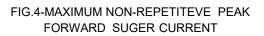
(TA =  $25^{\circ}$  C unless otherwise noted)

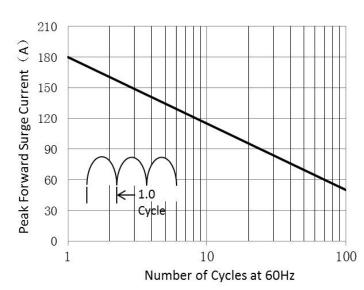


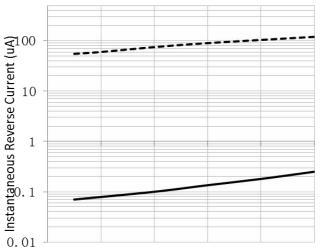
Instantaneous Forward Voltage (V)

FIG.3 TYPICAL REVERSE CHARACTERISTICS PER LEG

25°C ---- 125°C







40

60

Percent of Rated Peak Reverse Voltage (%)

80

0

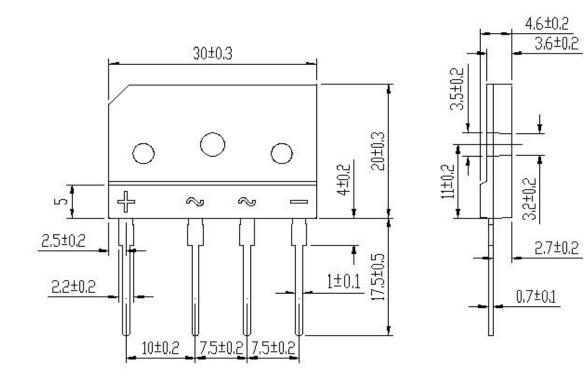
20

100



# **Package Outline Dimensions**

in millimeters



First angle projection

elevation view

right elevation

### **Revision History**

Document Version	Date of release	Discroption of changes			
Rev.A	2021/3/1	Released Datasheet			
Rev.B	2023/12/17	Modify document format			



## **GBJ6AU thru GBJ6MU** GOOD-ARK Electronics

# **Disclaimers**

These materials are intended as a reference to assist our customers in the selection of the Suzhou Good-Ark product best suited to the customer's application; they do not convey any license under any intellectual property rights, or any other rights, belonging to Suzhou Good-Ark Electronics Co., Ltd.or a third party.

Suzhou Good-Ark Electronics Co., Ltd. assumes no responsibility for any damage, or infringement of any third-party's rights, originating in the use of any product data, diagrams, charts, programs, algorithms, or circuit application examples contained in these materials.

All information contained in these materials, including product data, diagrams, charts, programs and algorithms represents information on products at the time of publication of these materials, and are subject to change by Suzhou Good-Ark Electronics Co., Ltd. without notice due to product improvements or other reasons. It is therefore recommended that customers contact Suzhou Good-Ark Electronics Co., Ltd. for the latest product information before purchasing a product listed herein. The information described here may contain technical inaccuracies or typographical errors. Suzhou Good-Ark Electronics Co., Ltd. assumes no responsibility for any damage, liability, or other loss rising from these inaccuracies or errors. Please also pay attention to information published by Suzhou Good-Ark Electronics Co., Ltd. by various means, including our website home page. (http://www.goodark.com)

When using any or all of the information contained in these materials, including product data, diagrams, charts, programs, and algorithms, Please be sure to evaluate all information as a total system before making a final decision on the applicability of the information and products. Suzhou Good- Ark Electronics Co., Ltd. assumes no responsibility for any damage, liability or other loss resulting from the information contained herein.

The prior written approval of Suzhou Good-Ark Electronics Co., Ltd. is necessary to reprint or reproduce in whole or in part these materials.

Please contact Suzhou Good-Ark Electronics Co., Ltd. or an authorized distributor for further details on these materials or the products contained herein.